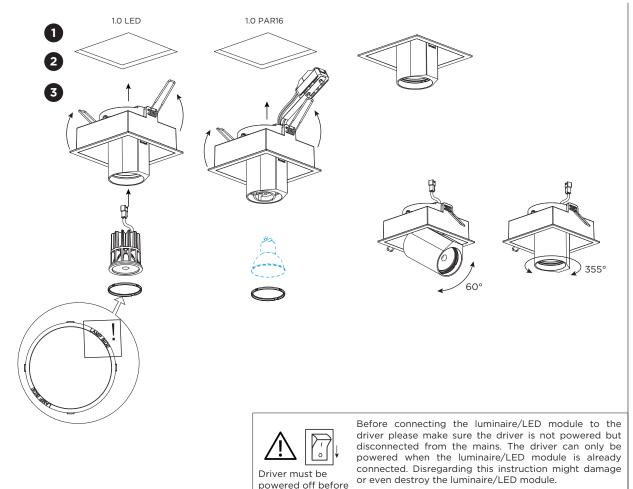
BLIEK SQUARE

INSTALLATION INSTRUCTIONS | JUNE 2020



connecting cables.

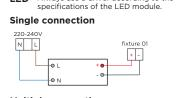
DIMENSIONS



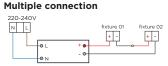


MOUNTING INSTRUCTION

- Make a hole in the ceiling according to the prescribed dimensions.
- 2 POWER CONNECTION



LED Always use a driver according to the

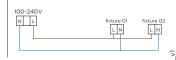


PAR16

Single connection



Multiple connection



3 Push the springs up and insert the fixture in the ceiling hole.